There are many ways to build a good loft, but there are also a few crucial mistakes that can doom a loft for successful racing. Most notably these are designs which create poor ventilation, wide temperature variations, dampness, drafts or over crowding. While the most important design aspects are to address the needs of the birds, it is also a good idea to accommodate the fancier and his or her needs for convenience and efficient work flow.

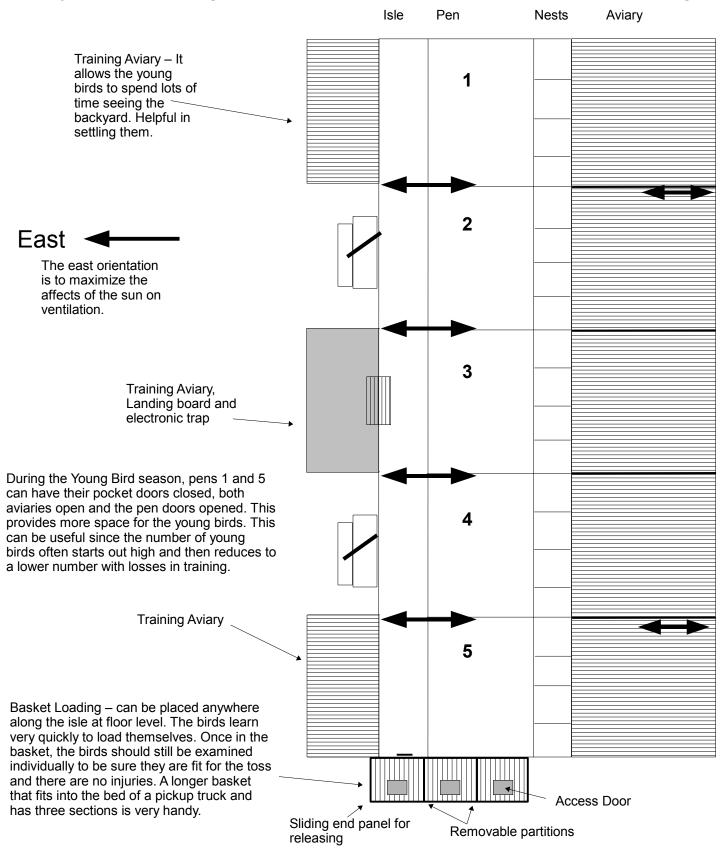
One of the problems for beginners is that they have to build a loft before they can get birds and so often the loft is built before they really understand what the requirements are for a good loft.

What I have provided here are the plans for a backyard loft that meet the requirements as I have come to understand them. There are many ways the plans can be altered to fit the specific needs, situation and preferences of individual fanciers. I think though that it is a good starting point.

> Dave Shewmaker Shewmaker Genetics www.shewmaker.com (916) 662-5339

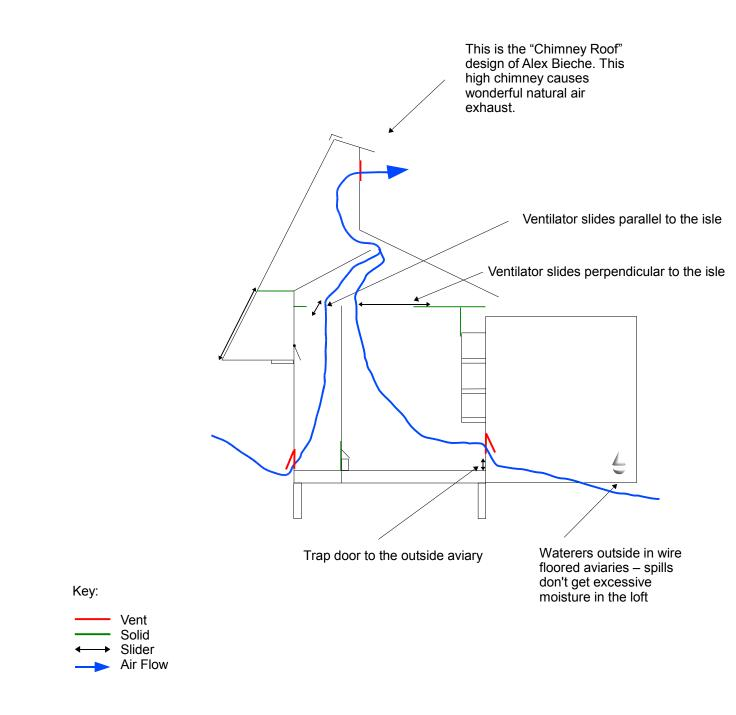
March 16, 2009

### Backyard Loft Design – Floor Plan



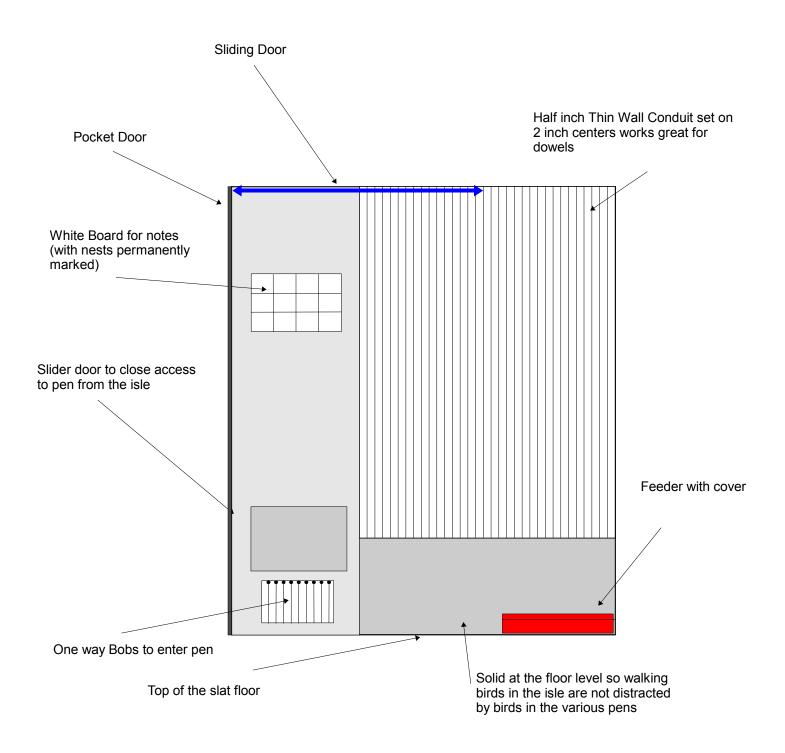
Page 2

Scale: 1 inch = 4 feet

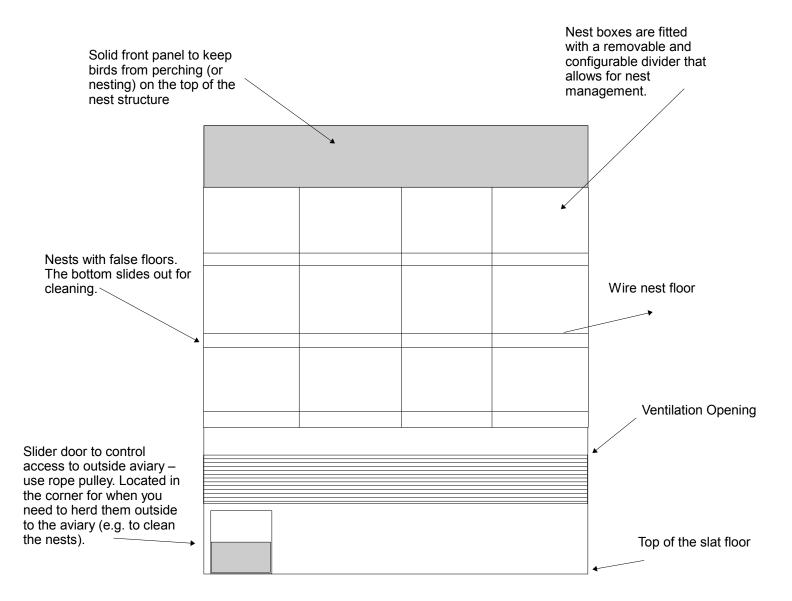


Scale: 1 inch = 1.5 feet

## Backyard Loft Design – Pen Front View



Scale: 1 inch = 1.5 feet



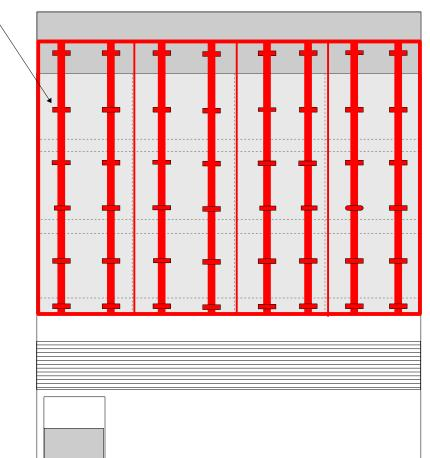
Scale: 1 inch = 1.5 feet

Size shown is minimum. Proportionally larger is OK.

Page 5

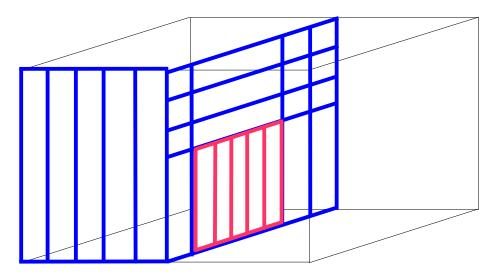
#### Backyard Loft Design – Pen Back Wall View w/ Perches

Plywood nest cover with mounted perches. The plywood is in four vertical sections so they can easily be moved in and out of the pens.

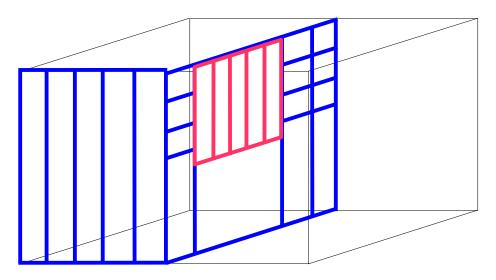


Extra perches are good (not true for extra nest boxes – close nest boxes that are not in use). Don't fill pen beyond proper capacity just because you have that many perches. You should stock each pen with NO MORE than one bird for each 18 cubic feet. This means an  $8 \times 8 \times 7$  foot pen can accommodate 24 pigeons (12 pair).

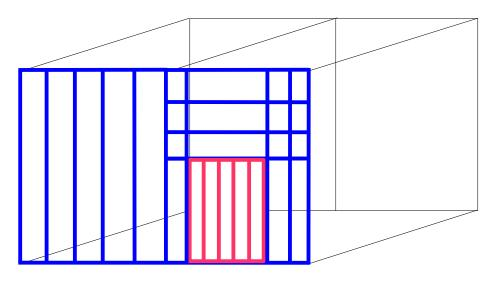
Scale: 1 inch = 1.5 feet



Nest open, bowl section closed



Nest open, bowl section open



Nest closed

# Backyard Loft Design – Pen Floor Detail

# 1 inch hardwood slats - they lift out for cleaning once a week 2 x 6 2 x 4 Hard smooth surface - sheet metal is good. Make so it can be removed if insulation or sheet metal needs to be replaced or maintained. Insulation 2 x 6 Tongue and Grove

Page	9
	-

	Pen 1	Pen 2	Pen 3	Pen 4	Pen 5
Dec	OB Hens	OB Cocks		Breeders	
Jan					
Feb			YB		
Mar					
Apr					
May			YB Hens		YB Cocks
Jun					
Jul	YB Hens	Separated	Use for	Separated	
Aug		Cocks -	YB	Hens -	
Sep		OB &	Motivating	OB &	
Oct		Breeders		Breeders	

Based on 8 x 8 pens this will accommodate:

- 12 pair of breeders
- 24 OB Racers (12 Cocks and 12 Hens)
- 48 YB Racers